

Volume 7, Number 6

June 2023

The NMRA's *Turntable* is a monthly publication which, like a railroad turntable, will lead you in several directions on the internet.

This e-publication is a collection of railroad and model railroad videos, podcasts, websites, and/or other information freely available on the internet that we think may be of interest to you. The NMRA claims no ownership of this information, nor do we endorse its creators or their websites. The *NMRA Turntable* will not promote individuals or their for-profit ventures.


Free-Standing, Dual-Deck Benchwork



Dual-Deck Benchwork

An interesting idea to create double-decked benchwork for a model railroad. The concept shown in the video provides places to mount a backdrop, an upper valance to hide lighting, and a lower fascia, all within one portable modular unit.


Keith Hayes - Painting Using Techniques of Military Modelers



Painting Techniques

Keith Hayes shares his experience with the techniques and materials military modelers use to achieve outstanding results in painting and weathering buildings and rolling stock. Keith has a layout featuring the Colorado & Southern in and around Leadville, Colorado.

Centerline: The Surprising History of Lane Markings on Roads





Lane Markings on Roads

Using a line painted down the center of a road to denote lanes seems to be merely common sense. But it was an innovation that took a surprising amount of time to develop. The history of lane markings is a study in the rapid effect of new technologies, and the ability of a few people with a good idea to have a large impact. The History Guy remembers the surprising history of lane markings.

(Editor's Note: Pay particular attention to the colors used, in some states in the past a double WHITE line was used where a double YELLOW line is used today! Also, sometimes both colors were used together for some lane markings. PVV)

<section-header>

Switching on a Shelf Layout

This is an HO scale industrial switching shelf layout. In this video, the Milwaukee Road transfers cars to the Des Moines Transfer Railway's East 18th street yard.

Watch a Jordan Spreader in Action






Jordan Spreader Action Grading the Roadbed

In order to keep the tracks and right of way in good order, railroads will sometimes use a Jordan Spreader to reprofile the ballast and dirt along the tracks. This plows, and pushes, the ballast to the sides so the tracks drain properly and so the track's roadbed stays in better shape longer. Seeing this type of operation is pretty rare!

We first see them working near 37th Ave NE in Minneapolis at the top of Shoreham Hill. This was the Soo Line's main back in the day and was once double tracked. Pushing the Soo spreader is a Canadian Pacific SD30C-ECO. The spreader itself is powered by a Detroit Diesel and has a distinct sound to it. After making a few passes, we head down the line to Johnson St NE. You get to see it up close as it makes a few passes. Additionally, the drone provides us with a bird's eye view, and we can see its massive hydraulic arms extended as it passes. The sheer power it takes to dig into the ground, push, and profile the Right of Way (ROW) is amazing!

Bill Scobie Sn3 Layout Tour






Bill Scobie Sn3 Layout Tour

Narrow Gauge Off the Beaten Track presents a video in which Bill Scobie describes his extensive Sn3 Rio Grande Southern layout. He is assisted by Grant Knowles with questions and answers. The introduction is by Gerry Cornwell.

Pro Scale Models Presents Train Yardz! An Interview With Brian Glock, MMR_{*}



An Interview With Brian Glock, MMR.

In this Pro Scale Models presents: Train Yardz video - we'll see a really nice layout tour plus an interview with the layout's owner Brian Glock, MMR®. This is the second episode of a series that Piedmont Division (SER) member *Wayman Humpfrey* plans to continue that will have interviews with model railroaders all across Georgia, and then maybe other states to come.

Staging Yards & Tracks



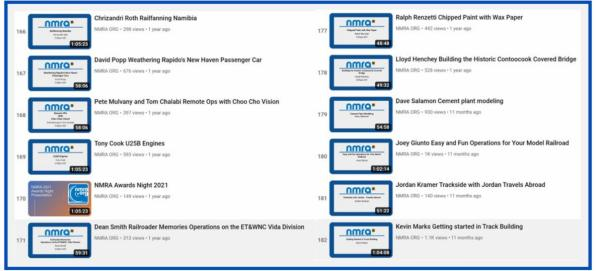
How to Use in Model Railroad Operations



Model Railroad Operations - Staging Yards & Tracks

This video will show how to use car cards & waybills for operations on a railroad model or layout. See what staging yards and tracks can do for your operations. By the way, fiddle yards are *not* the same as staging tracks, but both serve the same purpose in model railroad operations.

NMRA-X CLINICS



These are but a few of the many NMRAx clinics available for viewing on our YouTube Channel!

Review: Broadway Limited SW7 & NW2

N Scale Switchers w/Paragon4 DCC/Sound



Broadway Limited N Scale SW7 & NW2 Switchers

In this video, *James Wright* reviews Broadway Limited's N Scale EMD SW7 and NW2 switcher locomotives with Paragon4 DCC and Sound.

10 Obscure Railcars Explained in 10 Minutes





10 Obscure Railcars Explained in 10 Minutes!

In this video, *Southern Plains Railfan* goes over some of the lesser-known rolling stock the world has to offer. This includes the Peacemaker Rail Garrison, Santa Fe's Super Hopper, Hogshead Tobacco Cars, and much more!

How to Build Model Railroad Scenery




How to Build Model Railroad Scenery

In this video you will see how to use plaster cloth for making scenery. You will also show how to use Plaster of Paris to carve realistic rocks. Then you will see how to paint the rocks that were carved from Plaster of Paris.

Stunning N Scale Model Railroad







Stunning N Scale Model Railroad

On Second Section Podcast, Grant Eastman will be sharing his incredible Southern Alberta Rail N Scale layout with us. This layout breaks the norms of N-Scale, it's not just for small spaces. He will explain how N-Scale is perfect for big time railroading!!!

Grant's railroad has been featured in Railroad Model Craftsman and Model Railroader. His exceptionally detailed model railroad tells the story of how trains cross the rugged territory shrinking the gap between the west and east coasts of Canada.


Operations - Yard Classification & Blocking



Operations - Yard Classification & Blocking

A JMRI switch list will be used to get a train put together in the yard. This is going to be a long one, so grab your popcorn and drink and enjoy!

Santa Fe Fast Mail #7 & Consist



Santa Fe Fast Mail #7 & Consist

We catch train number 7 at the west end of Cable. *Vic Yoder* decided that he would summarize the consist. It will include originating cities, handoff points, commodities, and cars interchanged from other railroads.

The north section of train 7 commences at Barstow after it splits from the portion that originated at Dearborn Station in Chicago. Train 7 was known for the scheduled run between Chicago to Los Angeles terminating at LAUPT. However, the northern section was not as familiar to most. During this era, Barstow is still a bustling place of activity. Through cars from points east destined for points north are classified by yard crews by splitting the train. As soon as both trains are assembled, power swapped (as needed), air tested, they depart for their respective West Coast destinations.

Train 7 between Barstow and Richmond was not a large train unless additional equipment was needed during peak season or additional moves were called for on behalf of the postal service, military or company need. This is a replication of what might have been a reality in 1965.

Electric Railway Clubs of Florida Annual Meet January 2022





Electric Railway Clubs of Florida

Electric Railway Clubs of Florida ERCF hosted an annual meet in January 2022, at the Volusia County Fairgrounds Train Show. This video overviews the layouts featured during the show. It includes a 1/4-inch scale hand-built operating display of mostly Philadelphia Trolleys. An O scale block-controlled display, and three HO scale modular layouts.

The Layout Insanity Built - Let's Talk Sheds



Part 1 - Let's Talk Sheds


Part 2 - Let's Talk Framing

In Part 1, *Adam Wuiske* (Wuiske Models) runs through a brief description of how and why he built a 100 x 40 foot shed to house his model railway layout, how much it cost (roughly) and ways he reduced costs or modified

standard methods of construction to suit his needs.

In Part 2, *Adam* shows us how he is building the framing (benchwork) for this 80-foot x 40-foot HO Narrow Gauge layout, why he's doing it the way he is, and the costs involved.

Sydney N Scale Model Railroad Clubs Open Day



Model Railroad Clubs Open Day

In today's Model Railroad Basics video, *Reid's Train Stuff* is visiting Sydney N Scale MRCs open day at their clubrooms here in Sydney. Reid was a member for many years from 1978 until the late 80s, and he says it was great catching up with many old friends. The layouts on display were their new permanent layout the Cascade Union, which is the bottom level of a future 3-level layout, plus two of their exhibition layouts, Moosejaw Southern, Canadian-based & Widgeree, an Australian layout based on the Victorian railways.

2023 Australasian Region Convention



RAILS @ ROSEHILL Australasian Region National Convention 2023



2023 RAILS @ ROSEHILL

The NMRA Australasian Region is holding their 2023 Convention in Sydney, Australia, from the 29th of September through to the 3rd of October. Clinics, Layout Visits, Contest, Convention Shop are all key parts of the five-day event. Over 30 Clinics are scheduled on the Saturday and Sunday, and 35 layouts are available to choose to visit on the Friday, Monday and Tuesday.

The Clinic program consists of 45-minute clinics presented as a workshop, seminar or presentation format. Some of the Clinics are double sessions running for 1 hour 45 minutes. Clinics are pitched as 'Leaving the Station' - those new or starting their journey in the topic, 'Steaming On' - targeted to modelers well on their journey, and topics of a Prototype nature.

(Editor's Note: This website's link is slow to load and may take a few seconds longer than most, at least for me, but it really is there! PVV)

2023 NMRA National Convention



Stay at the Gaylord Texan Resort & Convention Center

www.2023TexasExpress.com



"...and I shall go to Texas" - said Davy Crockett (and everyone who loves trains)

Join us at the 2023 NMRA National Convention

2023 Texas Express

Everything's **BIGGER** in **Texas** including this year's **2023 NMRA National Convention!**

Get inspired, learn from expert modelers, meet old friends and make new ones, go on tours, see and operate layouts, shop at the National Train Show, and enjoy the best of everything that prototype and model railroading have to offer.

Discount registration ends <u>June 30th</u>, and the first 900 paid registrants receive a free Scale Trains convention car!

So, y'all come down to Texas and enjoy yourself in all things railroading!!!



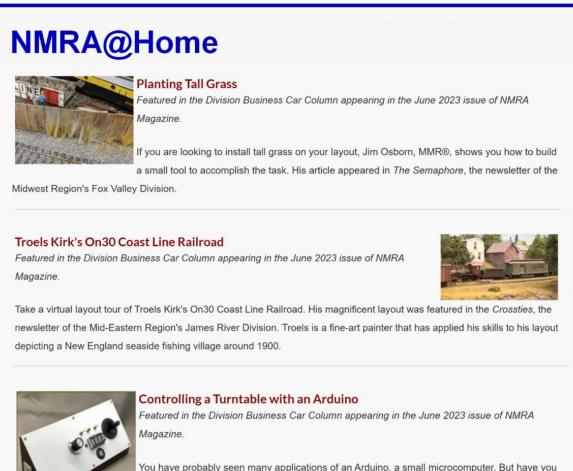


The NMRA Partnership Program is a member benefit that truly has a tangible payback. We've partnered with model railroad manufacturers of all sizes, giving them exposure on our website in return for receiving generous discounts for NMRA members all year long. Some provide members with special codes, others prefer a phone or email order, but all appreciate the additional business from our members. And of course, our

members appreciate the extra savings...savings that can actually pay the cost of NMRA membership! Be sure to check back often as new Partners are being added all the time.

One of our newest Partners this Month is Fusion Scale Graphics!

Fusion Scale Graphics uses the greatest design tool on the market today, Adobe Illustrator. All of their graphics are 100% vector graphics, that's right, no images are used at all. They draw all graphics by hand here in our shop to ensure all of their decals will print clean and crisply each and every time; no matter what scale you need. Fusion Scale Graphics uses today's latest and greatest printing equipment. This allows them to print not only color but WHITE. Yes, you read that correctly, they can print white. They also print at a stunning 1200 dpi, that's 1200 little dots of ink in one single inch. This allows them to print a beautiful array of colors, gradients, fine graphics, and lettering down to just under half a millimeter. Fusion Scale Graphics offers a growing selection of hobby decals.





You have probably seen many applications of an Arduino, a small microcomputer. But have you seen one used to control and index a turntable? Richard Louvet shows you how you can build your own in a 3-part article that appeared in The Derail, the newsletter of the 100% NMRA San

Jacinto Model Railroad Club.

The **Division Business Car** column appears in even-numbered months in NMRA Magazine. It's loaded with great modeling ideas, plus useful information that can help make your Division, Region, or 100% NMRA

Club even better. The information comes from articles published in Region, Division, and club newsletters. The best of these articles are posted on the NMRA website. You can read the entire archive, from as far back as 2011 right up to the latest posting, by clicking <u>here</u>.

Previous issues of the **NMRA Turntable** are available on the Turntable Archives page. You must first log in as a member at: <u>nmra.org</u> After you are in the members-only section, then you must hover over 'Publications' on the menu bar, then 'NMRA Turntable', and then click on one of the list of back issues.

Editor: Paul Voelker, HLM

Executive Editor: **<u>Rick Coble</u>**

The NMRA Turntable is an official monthly production of the National Model Railroad Association, Inc. Publishing Department (<u>Riley</u> <u>Triggs</u> Manager). Its purpose is to introduce NMRA members to a selection of instructional videos and online publications that they may find of interest. If you know of an NMRA member who is not receiving this mailing, please direct them to <u>here</u> to update their email address. If you no longer wish to receive these mailings, please don't mark them as SPAM. Instead, click the Safe Unsubscribe link at the bottom of this page. ©2021 National Model Railroad Association, Inc., P.O. Box 1328, Soddy Daisy TN 37384.